





EXECUTIVE DESKS



PRESTIGE

Standing out through its pure, straight lines, the **Prestige** executive desk owes its imposing presence to their superb thick tops 38 mm and their quality and neat finishes. **Prestige** is characterised by a contemporary design and the combination of its finishes.






buronomic

PRESTIGE 🗂





PRESTIGE



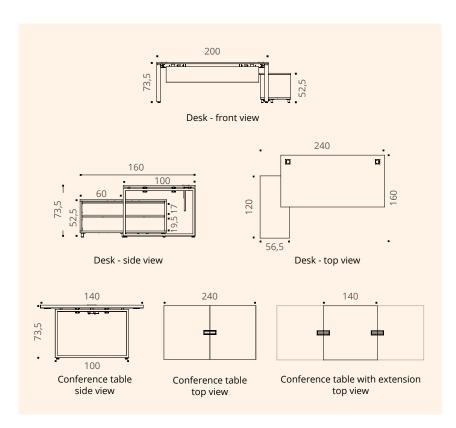


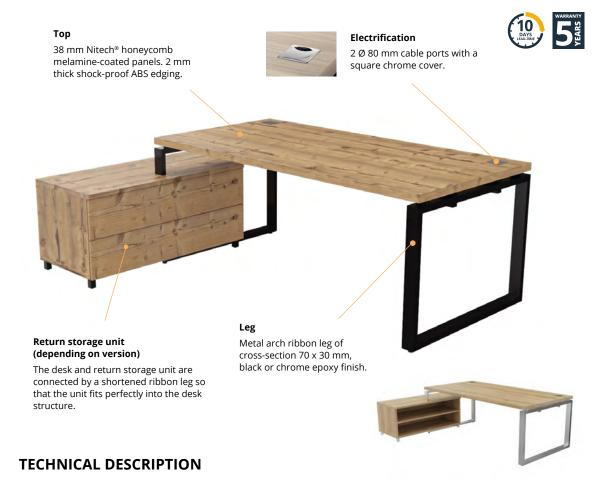


CHARACTERISTICS









- 38 mm Nitech® honeycomb melamine-coated panels with 3 mm thick inner edging.
- · 2 mm thick shock-proof ABS edging.
- Metal arch ribbon leg of cross-section 70 x 30 mm, black or chrome epoxy finish, based on a self-supporting beam system with desk tops raised by spacers.
- The desk is fitted with 2 Ø 80 mm cable ports with a square chrome cover.
- Adjustable screw feet of Ø 25 mm and 10 mm range to compensate for any unevenness in the floor.
- Return storage unit made of 16/25 mm Structurex® melamine-coated panels, composed of 2 compartments or 2 drawers (depending on version). Dim. L 120 / D 56,5 / H 52,5 cm.
- The desk and return storage unit are connected by a 15 cm high shortened ribbon leg which rests perfectly on the return storage unit.
- The conference tables are equipped with double Top Access hatches in central position, in the same finish as the legs.



PRESTIGE















— Tops and storage units MFC finishes —

Executive **DESKS**





D 100 CM

		Dim. (cm)	Description	Ref.	Finish	Price ex.VAT
Straight desk		L 200	Black leg	BG685	+	£ 885
D 100 / H 73,5 cm	/ H 73,5 cm	L 200	Chrome leg	BG686	+	£ 1545
Desk on open		Overall dimensions D 160 / H 73,5 / L 240 Storage unit D 56,5 / H 52,5 / L 120	Black leg	BY845	+	£ 1350
storage unit			Chrome leg	BY846	+	£ 2155
Desk on return storage		Overall dimensions D 160 / H 73,5 / L 240	Black leg	BY885	+	£ 2065
unit with drawers		Storage unit D 56,5 / H 52,5 / L 120	Chrome leg	BY886	+	£ 2825

► Option	Dim. (cm)	Description	Ref.	Finish	Price ex.VAT
Structurex® suspended	For L 200 H 28 cm	Black brackets	DA175	+	£ 115
modesty panel L 166 cm	H 33 cm desk-mounted	Chrome brackets	DA176	+	£ 140

Tops MFC finishes



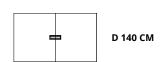






Conference **TABLES**

The conference tables are composed of multiple tops which will not have continuity of grain when placed next to each other.



		Dim. (cm)	Description	Ref.	Finish	Price ex.VAT
Conference tables Double opening Top Access batch and	opening Top Access hatch and	D 140 / H 73,5 / L 240 (seats 8 to 10 people)	Black leg	DQ985	+	£ 1589
cable tray included			Chrome leg	DQ986	+	£ 2159
Central extension for conference tables		D 140 / H 73,5 / L 140	Black leg	DQ995	+	£ 960
Double opening Top Access hatch and cable tray included		(seats 4 people)	Chrome leg	DQ996	+	£ 1245

STORAGE



		Dim. (cm)	Description	Ref.	Structure finish	Doors finish	Price ex.VAT
Storage with 2 hinged doors 4 compartments		D 43 / H 123,5 / L 100	Black base	BZ215	+	+	£ 895
			Chrome base	BZ216	+	+	£ 1150
Storage with	D 40 / / / 400 5 / / 400	Black base	BZ225	+	+	£ 1010	
4 hinged doors	- II I	D 43 / H 123,5 / L 100	Chrome base	BZ226	+	+	£ 1265


□ STRICTO

Executive

The aesthetics of the **Stricto executive** desks are both vintage and modern with the double metal ribbon leg perfectly matching the thickness of the top. Featuring a light and contemporary style, the **Stricto executive** desks combine a generous worktop with a storage unit within reach.

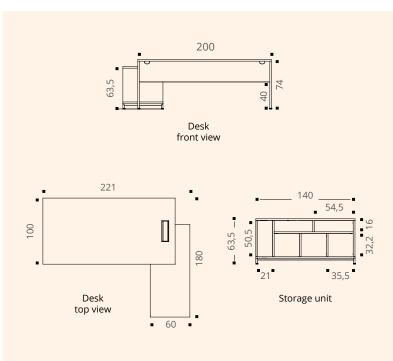






CHARACTERISTICS





Return storage unit (depending on version)

The return storage unit consists of 3 square compartments, 2 horizontal compartments and a CPU compartment. It can be positioned as a return on the left or right of the desk (not reversible).



Top

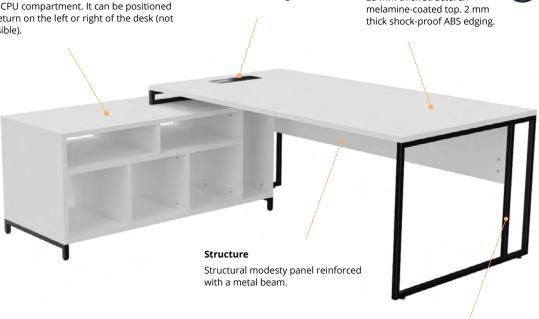
Built-in single Top Access hatch, positionable on the left or on the right.



Stylish double ribbon leg made of 25 x 25 mm square tube, with black epoxy finish.







TECHNICAL DESCRIPTION

- 25 mm thick Structurex® melamine-coated tops with built-in single Top Access hatch, positionable on the left or on the right.
- 2 mm thick shock-proof ABS edging.
- Stylish double ribbon leg made of 25 x 25 mm square tube, with black epoxy finish.
- Melamine-coated modesty panel/metal beam double structure with cutouts to feed cables.
- Adjustable screw feet of Ø 30 mm and 10 mm range to compensate for any unevenness in the floor.
- The desk and return storage unit are connected by a 7,5 cm high shortened ribbon leg which rests perfectly on the storage unit.
- The return storage unit is made of 25 mm thick Structurex® melamine-coated panels and can be positioned as a return on the left or right of the desk (not reversible).
- The return storage unit (L 140 / D 60 / H 63,5 cm with feet) consists of 3 square compartments L 35,5 / D 60 / H 32,2 cm, 2 horizontal compartments L 54,5 / D 60 / H 16 cm and a CPU compartment L 21 / D 60 / H 50,5 cm.
- The return storage unit is equipped with a cable port on its top to feed cable from the top down to the floor or to the CPU compartment.

STRICTO Executive

















NEW



Tops MFC finishes

Executive DESKS



WITH TOP ACCESS HATCH

Dim. (cm) Description Ref. Top finish Price ex.VAT Straight desks D 100 / H 74 D 100 / L 180 Single Top Access hatch included DR005 + _____ £ 695 D 100 / L 200 Single Top Access hatch Single Top Access hatch included DR015 + _____ £ 725 included Right hand return BS725 + _____ £ 320 D 60 / L 80 Left hand return BS735 + _____ £ 320 **Return extensions** On ribbon leg H 74 cm DN675 £ 335 Right hand return D 60 / L 100 Left hand return DN685 £ 335

► Option	Dim. (cm)	Ref.	Finish	Price ex.VAT	
Universal single metal cable tray	D 12 / H 9 cm / Useful H 8 cm L 60 cm	DP045G	Black	£ 42	













D 100 CM

Executive **DESKS**

WITH TOP ACCESS HATCH

	Dim. (cm)	Description	Ref.	Top finish	Storage unit finish	Price ex.VAT
Straight desks with return storage unit D 180 / H 74 / L 201 or 221 cm	L 180	Right hand return Left hand return	DR025 DR035	+	+	£ 1360 £ 1360
Single Top Access hatch included Storage unit D 60 / H 63,5 / L 140 cm	L 200	Right hand return Left hand return	DR045 DR055	+	+	£ 1390 £ 1390

► Options - for storage unit		Ref.	Finish	Price ex.VAT
Storage box with door to be built into the return storage unit Storage D 60 / H 32,2 / L 35,5 cm Useful dim. D 56 / H 32,2 / L 32,2 cm 1 door with lock	•	BS843G	Black	£ 145
PC ventilation grille Made of epoxy finish metal Attached by magnet		BU015G	Black	£ 35







Executive

For managers and directors looking for a clean design, buronomic has added executive desks to the **Astro** range. **Astro executive** offers generous top dimensions and contemporary finishes, combined with an arch metal leg with raised tops.



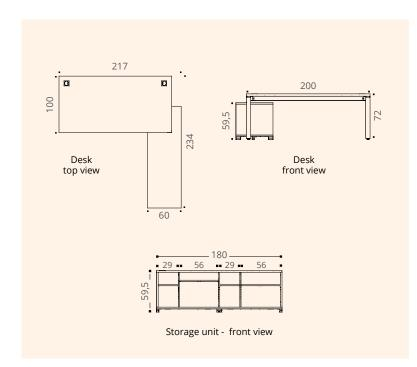












Return storage unit (depending on version)

Made of 25 mm thick Structurex® melamine-coated. The desk and return storage unit are connected by a 10 cm high shortened arch leg so that the leg rests on the storage unit.



25 mm thick Structurex® melamine-coated top. 2 mm thick shock-proof ABS edging.



TECHNICAL DESCRIPTION

- 25 mm thick Structurex® melamine-coated tops. 2 mm thick shock-proof ABS edging.
- Top equipped with 2 Ø 80 mm cable ports.
- Leg based on a self-supporting beam system with desk top raised by spacers.
- Optional matching 16 mm thick modesty panel.
- Adjustable screw feet of Ø 25 mm and 10 mm range to compensate for any unevenness in the floor.
- The desk and return storage unit (depending on version) are connected by a 10 cm high shortened arch leg so that the leg rests on the storage unit.
- The return storage unit consists of 2 compartments L 56 / D 56 / H 50 cm and 2 compartments L 29 / D 56 / H 50 cm.
- The return storage unit features 6 part drilled holes on the top and the bottom to feed cables.
- All compartments in the storage unit are equipped with shelves adjustable in steps of 32 mm.
- As an option, the return storage unit can be equipped with 1 hinged door or 1 sliding door.
- The optional lateral filing drawer is not compatible with a optional hinged door, on the return storage unit.























Metal legs finishes Tops and modesty panels MFC finishes

Executive **DESKS**



	Dim. (cm)	Description	Ref.	Leg finish	Top finish	Price ex.VAT
Straight desk D 100 / H 72 cm	L 200	Desk with magnetic cable channel	DH50	+	+	£ 715
Return extensions On arch leg H 72 cm	D 60 / L 80	Return on D 60 cm arch leg Return on D 60 cm arch leg	BU31 DN69	+	+	£ 285 £ 305

► Options			ALUMINIUM BRACKETS	WHITE BRACKETS	BLACK BRACKETS	RAW BRACKETS	
		Dim. (cm)	Ref. Finish	Ref. Finish	Ref. Finish	Ref. Finish	Price ex.VAT
Suspended Structurex® modesty panel L 170 cm		For L 200 H 30 cm H 35 cm desk mounted	AQ991 +L	AQ997 + L	AQ995 +	AQ999 +	£ 130
				ALUMINIUM	WHITE	BLACK	
			Dim. (cm)	Ref.	Ref.	Ref.	Price ex.VAT
Single metal cable tray D 16 / H 8 cm Useful H 4 cm			L 150	AZ231K	AZ237S	AZ235G	£ 64

















Executive **DESKS**



	Dim. (cm)	Description	Ref.	Leg finish	Top finish	Price ex.VAT
Straight desk with open return storage unit	Overall dimensions D 234 / H 72 / L 217 Storage unit D 60 / H 59,5 / L 180	With open return storage unit Right or left mounting	BY71	+	+	£ 1325

► Options - for storage unit SXX G	Ref.	Finish	Price ex.VAT
Hinged door (to be fitted on the right or the left)	DF843	+	£ 86
Sliding door (to be fitted on the right or the left)	DF853	+	£ 115
Drawer unit for lateral filing* (front included) *Not compatible with hinged door	BX163	+	£ 195
Sliding pen tray	BF901K	Grey	£ 46





ELEGANCE

The **Elégance** executive desks stand out by the subtle combination of the stylish crossed legs and the worktops, an elegant and pure design enhanced by metallic edges with graphite finish. **Elégance** desks are available in straight single version or with a built-in return storage unit to create imposing furniture suitable for all executive spaces.





buronomic

CHARACTERISTICS



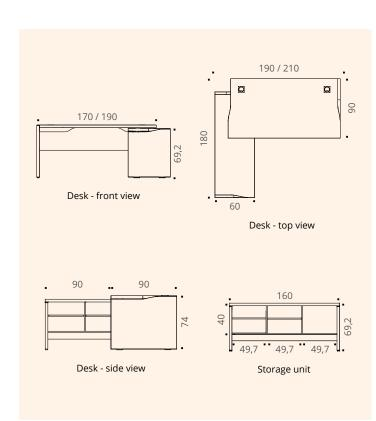
Edges

Acrylic edges with

graphite metal finish.







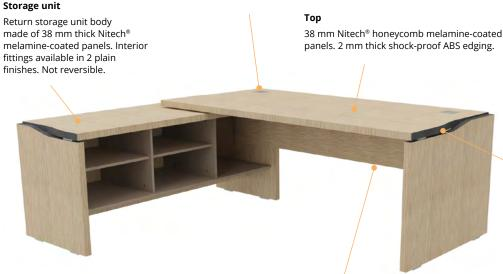
Electrification

2 Ø 80 mm cable ports with a square chrome cover.









Modesty panel

Structural modesty panels made of 16 mm thick Structurex® panel.



Elegant and stylish worktop / leg junction

TECHNICAL DESCRIPTION

- Worktops and legs composed of 38 mm thick Nitech® honeycomb melamine-coated panels.
- Acrylic edges with graphite metal finish and 2 mm thick shock-proof ABS edging.
- Structural modesty panels made of 16 mm thick Structurex® panel.
- Legs fitted with stabilising feet with a chrome finish.
- The desk is fitted with 2 Ø 80 mm cable ports with a square chrome cover.
- Return storage unit body (depending on version) made of 38 mm thick Nitech® melamine-coated panels. Interior fittings made of 16 mm thick Structurex® melamine-coated panels, available in 2 plain finishes (white or clay).
- As an option, the return storage unit can be fitted with:
 - A left or right reversible sliding door (L 51,2 / H 39 cm) positioned on 2 Aluminium rails. Door equipped with a lock.
 - An interior unit (L 49,6 x H 32,4 x D 51,5 cm) with 2 drawers. Drawers equipped with roller runners and a soft-close system. Top drawer equipped with a lock and inner drawer equipped with a knob. Not compatible with sliding doors.

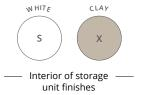








DL183



Executive **DESKS**



£ 219

D 90 CM

		Dim. (cm)		Ref.	Finis	h	Price ex.VAT
Straight desks		L 170		DL113	+ [_	£ 865
O 90 / H 74 cm		L 190		DL123	+	_	£ 920
		Dim. (cm)	Description	Ref.	Interior of storage unit finish	Top and leg finish	Price ex.VAT
Straight desks on storage unit D 90 to 180 / H 74 cm		L 190	Right hand return Left hand return	DL13 DL14	+	+	£ 1410 £ 1410
Storage unit D 60 / L 160 Not reversible		L 210	Right hand return Left hand return	DL15 DL16	+	+	£ 1465 £ 1465
Options - for storage unit	(s) (x)	Description		Ref	f. Finish	Price ex.VAT	
Sliding door		Can be positi or left of the	oned on the right storage unit	DL	173 +	£ 119	
2 flat drawers *		Can be positi	oned on the right	DI.	183 +	£ 219	

2 flat drawers *

* Not compatible with sliding door

or left of the storage unit











Conference **TABLES**

The conference tables are composed of multiple tops which will not have continuity of grain when placed next to each other.



D 120 / 140 CM

	Dim. (cm)	Description	Ref.	Finish	Price ex.VAT
Conference table	D 120 - 140 / H 75 / L 260	Conference table (seats 8 to 10 people) with double opening Top Access hatch	DR903	+	£ 1315
Central extension for conference tables	D 140 / H 75 / L 140	Central extension (seats 4 people) with double opening Top Access hatch	DR913	+	£ 815

STORAGE







Mobile pedestals —

		Dim. (cm)	Description	Ref.	Finish	Price ex.VAT
Mobile pedestals		D 59 / H 60 / L 42	2 drawers including 1 lateral filing drawer	AQ671	+	£ 265
		D 59 / H 60 / L 42	3 box drawers	AP211	+	£ 265